Facility Planning Committee Update

Board of Education Meeting May 8, 2023



Committee Purpose

The Facility Planning Committee examines and evaluates boundary alternatives and recommends options for a comprehensive boundary master plan to the Board of Education.



Board of Education Goal for 2022-23

"Blue Valley Schools will evaluate school boundaries and develop a plan to address elementary school enrollment and building capacity issues."



Tools for Enrollment Adjustments

- Closure to incoming transfers
- Reclaim program space
- Building additions or modifications
- New school construction
- Adjust attendance boundaries



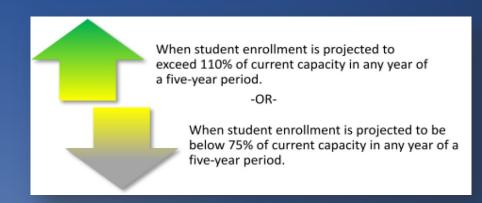
Understanding the Colors

Projection table key:

Green cells: Exceeds 110% capacity

Yellow cells: Between 75% and 110% capacacity

Gray cells: Below 75% capacity



Also: Elementary projections in blue text highlight schools where a projection exceeds 600 students. This will not always exceed 110% capacity for available classrooms but represents a number that creates challenges for shared spaces and resources.



Boundary Criteria for Existing Schools

- 1. Projected Enrollment and Building Utilization: Building utilization, student enrollment, staffing needs and educational programs. Where possible, attendance boundaries should be created to anticipate the projected enrollment and the program/current capacity of the building. Efficient building utilization should attempt to maximize student population without exceeding capacity long-term.
- 2. Duration of Boundaries: The ability of an attendance area to accommodate the anticipated enrollments for a projected period. Where possible, attendance areas should be stabilized to limit the number of boundary changes experienced by students.
- **3. Fiscal Considerations Operational:** Where possible, boundaries should be planned to maximize district resources in a fiscally responsible manner and take advantage of economies of scale. This factor should consider staffing requirements, educational program needs, and other operational costs.
- 4. Feeder System Considerations: Where possible, create boundaries between elementary, middle, and high schools to have as many schools as possible at each educational level advance students as one group to the next higher educational level.
- 5. Neighborhoods Intact Within Attendance Areas: Where possible, boundaries should be structured to maintain a neighborhood within one school's attendance area. Neighborhoods should not be split between two schools. A neighborhood is defined as the smallest division of a subdivision and/or an area that can be subdivided by a natural line of demarcation, such as a stream or major traffic way.
- 6. Contiguous Attendance Areas: Where possible, contiguous attendance areas should be maintained.
- 7. Students Impacted by a Boundary Change: Where possible, minimize the number of existing students impacted by a boundary change. Consideration should be given that not only can too many students be affected by a potential boundary change, but also that moving a small number of students from one particular school could have a negative impact as well.
- **8. Transportation Considerations:** While students may not necessarily attend the closest school; distance, transportation time, and routing should be considered, and minimized where possible, in formulating attendance boundaries.
- 9. Fiscal Considerations Capital: The impact on capital costs should be considered. This factor should consider new facility construction, building additions and/or remodeling, mobile classrooms, demountable wall relocations, and other capital costs.

Pre-Adjustment Projections

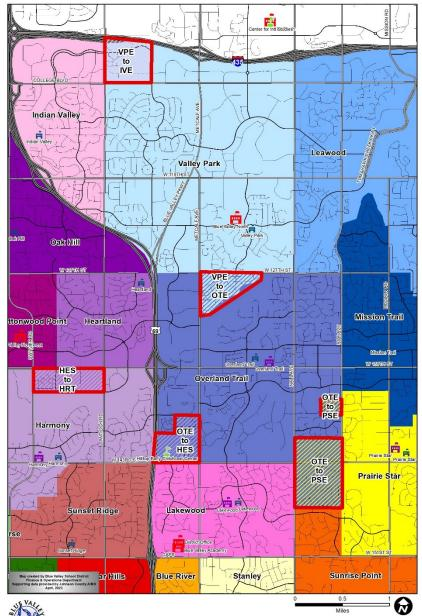
Blue Valley Elementary Schools 5-Year Enrollment Projections: 2023/24 to 2027/28										
School	Current	2020/21	2021/22	2022/23	Projection	Projection Year				
	Capacity (22/23)	Enrollment	Enrollment	Enrollment	Туре	2023/24	2024/25	2025/26	2026/27	2027/28
5. Harmony					Low	499	473	470	451	446
	24	503	501	508	Mid	512	494	499	484	483
					High	524	515	528	517	520
6. Heartland					Low	376	364	357	361	352
	18	368	380	358	Mid	382	376	374	383	375
					High	389	388	391	404	398
7. Indian Valley					Low	349	345	345	345	337
	19	329	348	356	Mid	361	367	374	378	374
					High	373	388	402	412	411
14. Overland Trail					Low	562	558	553	550	533
	28	572	593	586	Mid	594	625	652	668	658
2 mobile classrooms					High	627	692	751	786	782
15. Prairie Star					Low	387	385	374	369	382
	20	367	366	381	Mid	397	403	398	398	415
					High	407	422	422	428	449
21. Valley Park					Low	587	563	535	507	493
	35	638	641	647	Mid	643	648	649	641	628
2 mobile classrooms					High	698	733	762	775	763



Facility Planning Committee Recommendation from April 5th



Previously Recommended Boundary Adjustments





Facility Planning Committee Recommendation from April 5th

Neighborhood Planning Area	Proposed Change	2024/25 Projected Elementary Students		
Autumn Park (Arcadia)				
Villages of Overland View	Valley Park to Indian Valley	28		
Executive Hills				
Deer Creek (S. of 127 th St)	Valley Park to Overland Trail	23		
Sandstone Creek	Overland Trail to Harmony	E2		
Savoy	Overland Trail to Harmony	53		
Villas of Carrington Square Area	Harmony to Heartland	48		
Quail Crest				
Glen Abbey & Villas of Chapel Green	Overland Trail to Prairie Star	39		
Highland Villas & Highlands Creek				



Post-Adjustment Projections Facility Planning Committee Recommendation from April 5th

Blue Valley Elementary Schools 5-Year Enrollment Projections: 2023/24 to 2027/28										
School	Current	2020/21	2021/22	2022/23	Projection	Projection Year				
	Capacity (22/23)	Enrollment	Enrollment	Enrollment	Type	2023/24	2024/25	2025/26	2026/27	2027/28
5. Harmony					Low	499	467	454	440	435
	24	503	501	508	Mid	512	499	499	490	485
					High	524	530	544	540	536
6. Heartland					Low	376	410	414	414	401
	18	368	380	358	Mid	382	424	434	439	428
					High	389	439	454	464	455
7. Indian Valley					Low	349	366	364	361	354
	19	329	348	356	Mid	361	394	401	403	400
					High	373	422	438	446	446
14. Overland Trail					Low	562	501	499	499	483
	28	572	593	586	Mid	594	556	579	599	591
2 mobile classrooms					High	627	611	659	698	699
15. Prairie Star					Low	387	422	408	400	414
	20	367	366	381	Mid	397	443	434	432	451
					High	407	463	461	463	488
21. Valley Park					Low	587	521	497	470	456
	35	638	641	647	Mid	643	597	599	590	577
2 mobile classrooms					High	698	673	701	711	698



Facility Planning Committee Reconvened on April 26th


- Received community feedback on April 5th recommendation
- Presented the committee with three additional scenarios
- Committee consensus to move forward with a new recommendation



Facility Planning Committee Recommendation from April 5th



Previously Recommended Boundary Adjustments

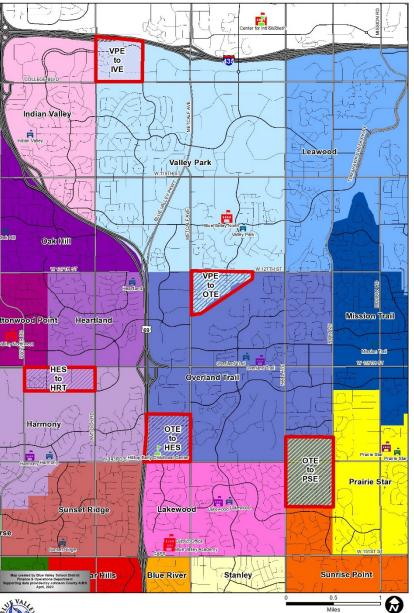




Facility Planning Committee Current Recommendation



Current Recommended Boundary Adjustments





Facility Planning Committee New Recommendation from April 26th

Neighborhood Planning Area	Proposed Change	2024/25 Projected Elementary Students		
Autumn Park (Arcadia)				
Villages of Overland View	Valley Park to Indian Valley	28		
Executive Hills				
Deer Creek (S. of 127 th St)	Valley Park to Overland Trail	23		
Sandstone Creek				
Savoy	Overland Trail to Harmony	100		
Plaza Gardens				
Villas of Carrington Square Area	Harmony to Heartland	48		
Glen Abbey & Villas of Chapel Green	Overland Trail to Prairie Star	21		
Highland Villas & Highlands Creek	Overland trail to France Star	21		



Summary of Adjusted Boundaries

- New boundaries would go into effect for the 2024-25 school year
- Projected to impact 220 current (2022-23 K-3rd grade) and future elementary students
- 149 of those students will attend a new middle and high school
- Recommend grandfathering in all current 4th thru 10th graders who wish to remain in their current feeder system as transfer students

***Note: these students will be 6^{th} thru 12^{th} graders when the boundary change goes into effect



Summary of Adjusted Boundaries

Net results of boundary adjustments:

```
    Harmony Elementary +52 (BVNW feeder)
```

- Indian Valley Elementary +28 (BVNW feeder)
- Overland Trail Elementary -121 (BVN feeder)
- Prairie Star Elementary +21 (BVH feeder)
- Valley Park Elementary -51 (BVN feeder)



Post-Adjustment Projections Facility Planning Committee New Recommendation from April 26th

Blue Valley Elementary Schools 5-Year Enrollment Projections: 2023/24 to 2027/28											
School	Current	2020/21	2021/22	2022/23	Projection	Projection Year					
	Capacity (22/23)	Enrollment	Enrollment	Enrollment	Type	2023/24	2024/25	2025/26	2026/27	2027/28	
5. Harmony					Low	499	511	495	481	469	
	24	503	501	508	Mid	512	546	546	537	526	
					High	524	582	597	594	583	
6. Heartland					Low	376	410	414	414	401	
	18	368	380	358	Mid	382	424	434	439	428	
					High	389	439	454	464	455	
7. Indian Valley					Low	349	366	364	361	354	
	19	329	348	356	Mid	361	394	401	403	400	
					High	373	422	438	446	446	
14. Overland Trail					Low	562	475	471	470	460	
	28	572	593	586	Mid	594	527	547	564	564	
2 mobile classrooms					High	627	579	624	658	668	
15. Prairie Star					Low	387	405	394	389	402	
	20	367	366	381	Mid	397	424	419	419	437	
					High	407	443	444	450	472	
21. Valley Park					Low	587	521	497	470	456	
	35	638	641	647	Mid	643	597	599	590	577	
2 mobile classrooms					High	698	673	701	711	698	



Post-Adjustment Projections: April 26th Recommendation

Blue Valley Middle Schools 5-Year Enrollment Projections: 2023/24 to 2027/28											
School	Current	2020/21	2021/22	2022/23 Enrollment	Projection	Projection Year					
School	Capacity (22/23)	Enrollment	Enrollment		Туре	2023/24	2024/25	2025/26	2026/27	2027/28	
					Low	468	507	487	482	456	
3. Harmony	720	551	533	519	Mid	479	534	528	535	521	
					High	490	561	568	588	587	
					Low	553	459	442	430	448	
6. Overland Trail	630	593	508	542	Mid	580	512	532	560	619	
					High	608	566	621	689	789	
					Low	619	598	593	575	577	
7. Oxford	630	539	579	612	Mid	636	633	646	648	670	
					High	654	668	698	721	764	
					Low	429	420	428	424	399	
9. Prairie Star	660	437	441	441	Mid	441	444	463	468	450	
					High	454	467	498	511	501	

Blue Valley High Schools 5-Year Enrollment Projections: 2023/24 to 2027/28

School	Current	2020/21	2021/22	2022/23	Projection	Projection Year				
	Capacity (22/23)	Enrollment	Enrollment	Enrollment	Type	2023/24	2024/25	2025/26	2026/27	2027/28
					Low	1,395	1,396	1,390	1,327	1,301
1. Blue Valley	1,680	1,556	1,483	1,474	Mid	1,439	1,485	1,522	1,496	1,511
					High	1,483	1,573	1,653	1,665	1,722
					Low	1,427	1,247	1,166	1,183	1,158
2. North	1,716	1,494	1,529	1,497	Mid	1,482	1,349	1,325	1,407	1,450
					High	1,536	1,451	1,483	1,631	1,742
					Low	1,453	1,565	1,515	1,477	1,461
3. Northwest	1,723	1,577	1,581	1,486	Mid	1,491	1,593	1,568	1,549	1,541
					High	1,530	1,621	1,621	1,621	1,621



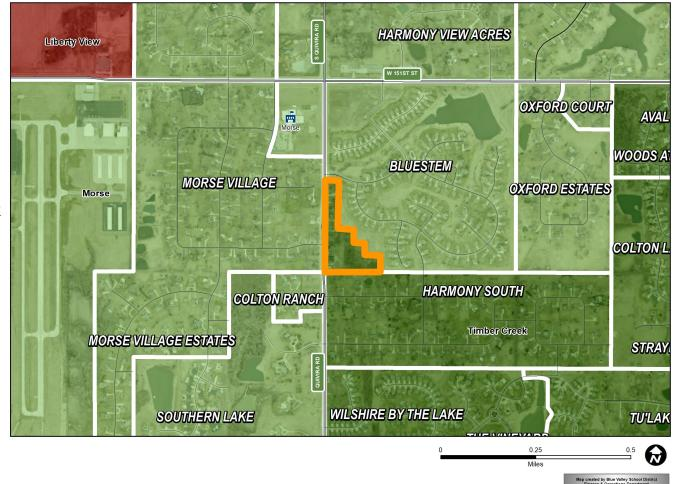
Additional Administrative Recommendation



Proposed Change

Timber Creek to Morse

Effective 2023-24





Next Steps

Public Hearings

- Harmony Elementary May 16th @ 5:30 6:30 p.m.
- Valley Park Elementary May 16th @ 7:00–8:00 p.m.
- Overland Trail Elementary May 18th @ 5:30 6:30 p.m.

Board of Education Consideration - June 12th

